

Extraction and Isolation of a Natural Product from Schisandra Berry Extract Using SFE and SFC

Andrew J. Aubin and Jo-Ann M. Jablonski Waters Corporation, Milford, MA, USA

APPLICATION BENEFITS

The Prep 100q SFC System is a highly reliable mass-directed preparative supercritical fluid chromatography instrument, suitable for compound isolation from natural product extracts.

WATERS SOLUTIONS

Prep 100q SFC system

SFE 500 System

ACQUITY UPC^{2®} System

ChromScope™ Software

MassLynx®/FractionLynx™ Software

Empower® 3 Software

Viridis® BEH OBD™ Prep Column

ACQUITY UPC² BEH Column

ACQUITY® QDa® Detector

KEY WORDS

Isolation, purification, preparative chromatography, Prep 100q SFC, Schisandra, schisandrin A, natural product, extract, SFE, UPC²

INTRODUCTION

Berries of schisandra (*Schisandra chinensis*) have been widely used for medicinal purposes in traditional Chinese medicines for centuries. The berries contain a wide variety of organic compounds with dibenzo[a,c]cyclooctadiene lignans being of primary interest to many researchers. In this study, we focus on the feasibility of using the Prep 100q SFC System as a tool for isolating schisandrin A (CAS 61281-38-7, also known as deoxyschisandrin or wuweizisu A, Figure 1) from dry schisandra berries extracted using supercritical fluid extraction (SFE). Principles, techniques, and tools outlined here are applicable to the isolation of any compound from natural product samples.

Figure 1. Chemical structure of Schisandrin A (Formula Wt. 416.5).

EXPERIMENTAL

Sample description and extraction

Fifty grams of dry, coarsely chopped Schisandra berries (StarWest Botanicals, Sacramento, CA, USA) were extracted for 60 minutes using an SFE 500 supercritical fluid extraction system fitted with a 100 mL extraction vessel. Extractions were performed dynamically at a total flow of 50 g/minute with an extraction pressure of 200 bar using a mixture of 99% CO2 and 1% isopropyl alcohol. Extraction temperature was set to 40 °C. This extraction liberated approximately 30 mL of a dark yellow solution which was used in all subsequent experiments. For this kind of qualitative work, SFE provides a concentrated extract that contains no particulate matter. This removes the need for filtration, evaporation or other post extraction preparation which can greatly improve the overall workflow speed. No attempt was made to optimize the extraction conditions as it had been previously shown that with Schisandra, there appears to be little effect on extraction yield with changes of temperature or pressure.1 The same authors also compared SFE of Schisandra to conventional solvent extractions (methanol, chloroform/methanol, hexane, and petroleum ether) and showed that there was little benefit to traditional solvent extractions compared to SFE.

SFC conditions

Preparative

SFC system: Prep 100q SFC System with

an ACQUITY QDa Mass Detector

Analytical SFC system: ACQUITY UPC² System with

an ACQUITY QDa Mass Detector

Analytical column: ACQUITY UPC² BEH Column,

 $130\text{\AA}, 3.5 \,\mu\text{m}, 3 \,\text{mm} \,\text{x} \,100 \,\text{mm},$

Part Number 186006640

Preparative column: Viridis BEH OBD Prep Column,

130Å, 5 μm, 19 mm x 150 mm,

Part Number <u>186005733</u>

Mobile phase A: CO₂

Mobile phase B: Acetonitrile/methanol 1:1

Gradient: 1 to 10% B over 5 min

Column temp.: 40 °C

Injection vol.: $2 \mu L$ analytical $120 \mu L$ prep

Flow rate: 2.5 mL/min analytical, 100 mL/min prep

ABPR: 1600 psi (110 bar) analytical,

1450 psi (100 bar)prep

Detection: UV at 220 nm

ACQUITY QDa Detector conditions

Scan range: $150 - 600 \, m/z$

Ionization: ESi+

Data type: Centroid

Cone voltage: 10 V

Sampling rate: 2 Hz

Probe temp.: 600 °C

ESI capillary voltage: 1.5 kV

Data management

Preparative SFC (Prep 100q SFC System) – MassLynx/FractionLynx

Analytical SFC (ACQUITY UPC² System) – Empower 3

SFE 500 - ChromScope v1.5

RESULTS AND DISCUSSION

Although there are at least forty lignans of *Schisandra chinensis*, Schisandrin A is abundant and its usefulness in medicinal extracts arises from its antiviral and anti-inflammatory effects. Analytical chromatography was developed using the ACQUITY UPC² System on the crude Schisandra SFE extract (Figures 2 and 3) and showed a large peak at approximately 1.9 minutes. ACQUITY UPC²-QDa data confirmed that this peak had an m/z of 417.3, consistent with that of Schisandrin A (M+H) and was the most abundant compound present. Schisandrin A is well resolved from neighboring peaks in the crude extract using a simple 1 to 10% gradient. The analytical separation was scaled to the Prep 100q SFC System using techniques previously described.

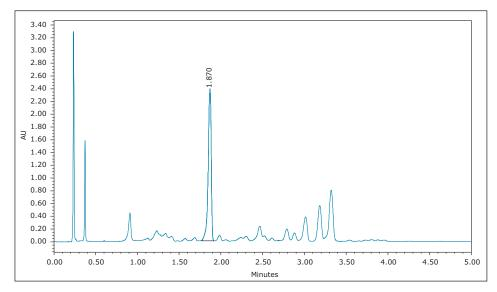


Figure 2. ACQUITY UPC² separation of Schisandra SFE extract. 2.5 mL/minute, 1%-10% gradient over 5 minutes, 1600 psi, 40 °C, 2 μ L injection, UV at 220 nm.

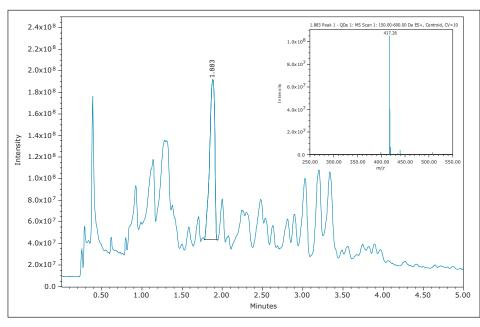


Figure 3. ACQUITY UPC² separation of Schisandra SFE extract. 2.5 mL/minute, 1%-10% gradient over 5 min, 1600 psi, 40 °C, 2 μ L injection, total ion chromatogram 150-600 m/z. Inset, mass spectrum of peak at 1.9 min.

[APPLICATION NOTE]

Schisandrin A was collected from the preparative runs by mass triggering, in this case m/z 417 (Figure 4). The collected fraction was removed, concentrated and analyzed using the previously described ACQUITY UPC² method. When using SFC as the purification tool, dry down or concentration of sample is faster than traditional HPLC as collections only contain organic solvent (residual co-solvent and make-up solvent, usually methanol). Analysis of the collected fraction showed significant improvement in purity moving from approximately 29% purity in the crude to just over 92% based on the UV 220 nm area counts (Figure 5).

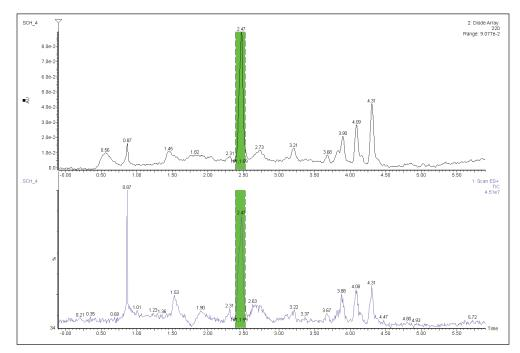


Figure 4. Prep 100q SFC System separation of Schisandra SFE extract. 100 mL/min, 1%–10% gradient over 5 min, 100 bar, 40 °C, 120 µL injection, Top – PDA at 220 nm, Bottom – ACQUITY QDa total ion chromatogram 150–600 m/z. Green bar indicates the area where collection occurred.

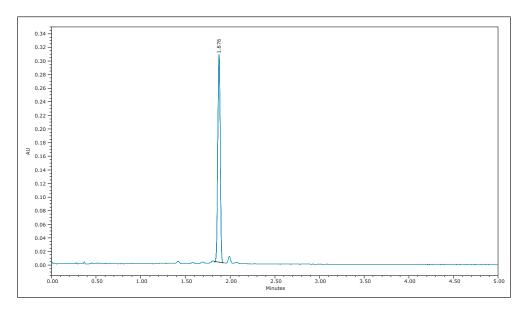


Figure 5. ACQUITY UPC² separation of collected fraction. 2.5 mL/min, 1%–10% gradient over 5 min, 1600 PSI, 40 °C, 0.5 µL injection, UV at 220 nm.

[APPLICATION NOTE]

CONCLUSIONS

- Schisandra berries were successfully extracted using supercritical fluid extraction
- SFE extracts were analyzed using ACQUITY UPC² and a target compound (Schisandrin A) was selected for purification
- Purification of the SFE extract was achieved using a Prep 100q SFC System with collections triggered by mass
- A purified fraction was analyzed using ACQUITY UPC² and showed a significant increase in purity from 29% to 92%
- An extraction, analysis, purification, and reanalysis workflow using only supercritical fluid techniques was successfully demonstrated

References

- Choi Y.H. et al. Optimum SFE Condition for Lignans of Schisandra chinensis Fruits. Chromatographia Vol. 48, No. 9/10, November 1998.
- American Herbal Pharmacopoeia and Therapeutic Compendium, Schisandra Berry, Editor: Roy Upton, October 1999.
- Zheng S. et al. A Concise Total Synthesis of Deoxyschizandrin and Exploration of Its Antiprolifeerative Effects and Those of Structurally Related Derivatives. *Chem. Eur. J.* 2012, 18, 3193–3198.
- Hudalla C.J. et al. UPC² Strategy for Scaling SFC Methods: Applications for Preparative Chromatography. Waters Application Note, 2014, Part Number 720005064EN.



THE SCIENCE OF WHAT'S POSSIBLE.®

Waters, The Science of What's Possible, ACQUITY, UPC, Empower, Viridis, MassLynx, and QDa are registered trademarks of Waters Corporation. OBD, ChromScope, and FractionLynx are trademarks of Waters Corporation. All other trademarks are property of their respective owners.

Waters Corporation 34 Maple Street Milford, MA 01757 U.S.A. T: 1 508 478 2000 F: 1 508 872 1990 www.waters.com