

Soft Drink Analysis with Waters XBridge BEH XP Columns

Mark E. Benvenuti, Kenneth Fountain, and Jennifer Burgess Waters Corporation, Milford, MA, USA

APPLICATION BENEFITS

- Baseline resolution of six additives in a 10-minute isocratic run
- Minimal standard and sample preparation
- Ethanol based "green" chemistry

INTRODUCTION

The soft drink market is an important profit center for several beverage manufacturers. These products often contain caffeine as an energy booster, sodium benzoate and potassium sorbate as preservatives, and the diet formulations of artificial sweeteners acesulfame K, aspartame, and saccharin. A particular beverage may contain any combination of these additives in varying amounts.

For quality control purposes, the adherence of target ranges of analytes to specified values is critical. In this study, we show the efficacy of the Waters® XBridge BEH *XP* columns in achieving these goals.



ACQUITY UPLC H-Class System.

WATERS SOLUTIONS

ACQUITY UPLC® H-Class System

XBridge™ BEH Phenyl *XP* column

Waters Beverage Analysis Kit

KEY WORDS

XBridge BEH *XP* column, soft drink analysis, additives, sweetner, caffeine

EXPERIMENTAL

LC conditions

System: ACQUITY UPLC H-Class

Run time: 10.0 min

Column: XBridge BEH Phenyl

Column XP

4.6 x 50 mm, 2.5 μm (p/n 186006073)

Vial: LCGC Certified Clear

Glass Recovery Vial (p/n 186003270)

Temp: 35 °C

Mobile phase: Waters Beverage

Mobile Phase Reagent

(p/n 186006006)

Flow rate: 1.0 mL/min (isocratic)

Injection volume: 5 µL

Detection: UV at 214 nm

Standard preparation

One Bottle of Waters Beverage Analysis Standards (p/n 186006008) was poured into one bottle of Waters Beverage Analysis Standards Solid (p/n 186006010). The bottle containing this mixture was capped tightly, and shaken vigorously until the aspartame was completely dissolved.

Sample description

Samples of a diet cola and diet fruit soft drink were sonnicated to remove carbonation, and filtered through a 0.22- μ L PVDF filter. This was the only sample preparation necessary.

RESULTS AND DISCUSSION

Figure 1 shows a chromatogram of the soft drink standard. Figures 2 and 3 show the chromatograms of a diet cola and fruit flavored beverage, respectively. The sample beverages were quantified against the soft drink standard using a single-point linear calibration. Note that there is a baseline separation of all analytes with a run time of less than 10 minutes. Using this isocratic method, there is no need for column re-equilibration between injections. The ethanol-based mobile phase has no toxicity issues, resulting in reduced disposal costs.

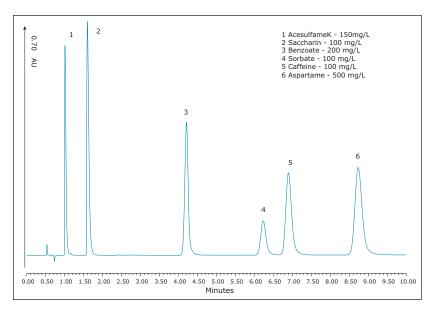


Figure 1. Soft drink standard.

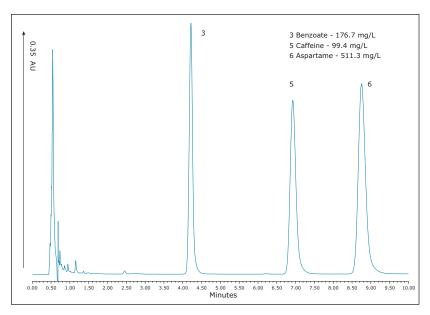


Figure 2. Diet cola.

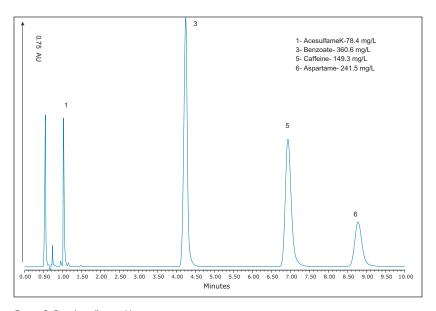


Figure 3. Diet fruit flavored beverage.

[APPLICATION NOTE]

CONCLUSIONS

This application note demonstrates a simple method for the analysis of soft drink additives. Implementation of this procedure in a manufacturing environment has the capacity to improve overall workplace efficiency.

- Waters XBridge BEH Phenyl *XP* columns enable a baseline separation of soft drink analytes in less than 10 minutes.
- Ethanol-based mobile phase lowers disposal costs.
- Minimal sample preparation is required.
- This isocratic method eliminates the need for column equilibration.



THE SCIENCE OF WHAT'S POSSIBLE.®

R QUALITY POPULATION OF THE PROPERTY OF THE PR





Waters, The Science of What's Possible, and ACQUITY UPLC are registered trademarks of Waters Corporation. XBridge is a trademark of Waters Corporation. All other trademarks are the property of their respective owners.

©2013 Waters Corporation. Produced in the U.S.A. February 2013 720004589EN AG-PDF

Waters Corporation 34 Maple Street Milford, MA 01757 U.S.A. T: 1 508 478 2000 F: 1 508 872 1990 www.waters.com