

ACQUITY UPLC[™] WITH ELS AND MS DETECTION: POLYETHERAMINES

Peter J. Lee, Jinchuan Yang, and Alice J. Di Gioia Waters Corporation, 34 Maple Street, Milford, MA 01757, USA

INTRODUCTION

Polyetheramines have widespread demand in many applications including epoxy coatings, adhesives, sealants, coatings, inks and organic pigments, fuel and lubricant additives, herbicides and pesticides.¹ Commercial production of polyetheramines is based on the amination of polyols to form primary amines groups.^{2,3,4} The resulting products are mixtures of varying chain lengths with amine and hydroxyl terminal groups. Conventional chromatography for this class of compounds can be poorly resolved, time consuming or lack robustness. Consequently, managers supporting manufacturing, customers and R&D rely on other analytical techniques that require higher levels of operator expertise.

This note describes the analysis of a series of 220 -1000 average molecular weight polyetheramines (Figure 1) using a Waters® ACQUITY Ultra Performance LC[™] (UPLC) system with an evaporative light scattering detector (ELSD), a single guadrupole MS detector and Empower[™] Software. Polyetheramines present poor UV/VIS response because of the lack of strong chromophores. The ELSD provides an alternative detection mode to UV and the single quadrupole MS provides detailed molecular weight and structure. To compare the entire series, UPLC run time was extended to ten minutes for each product. The ability to quickly and reliably characterize polyetheramines can facilitate workflow in certifying lot-to-lot variation, quality control of raw materials, new product development, and product troubleshooting for both polyetheramine manufacturers and downstream users.

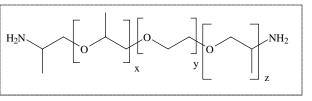


Figure 1. Generic Structure of polyetheramine.

EXPERIMENTAL

UPLC System and Operation Conditions

System:	ACQUITY UPLC with ACQUITY	
	ELSD detector and Waters ZQ [™]	
	2000	
Software:	Empower	
Column:	ACQUITY UPLC BEH C18 2.1x 100	
	mm	
Weak Wash:	95:5 Water: CH ₃ CN (600 µL)	
Seal Wash:	90:10 Water: CH ₃ CN (5 min)	
Mobile Phase A:	0.05% TFA in H ₂ O	
Mobile Phase B:	0.05% TFA in CH ₃ CN	
Generic Linear		
Gradient:	4% B to 50% B in 10 minutes	
Flow Rate:	0.5 mL/min	
Injection:	2 µL	
Column Temp:	50 °C	
Note: A low dead	d volume MicroTee was used to split	

Note: A low dead volume MicroTee was used to split the flow to ELSD (80%) and ZQ (20%).

ELSD Parameters

Gain:	500	Nebulizer:	Cooler
N ₂ Gas pressure:	40 psi	Date rate:	20 pt/s
Drift tube temp:	57 °C	Time constant	: 0.1

ZQ Parameters

Probe:	ES ⁺	ES capillary (kV):	3.2
Cone (V):	35	Extractor (V):	2
RF Lens (V):	0.5	Multiplier	500
Source T (^o C):	120	Desolvation T (^o C):	400
Cone Gas (L/Hr):	50	Desolvation Gas (L/Hr):	750
LM Resolution:	15	HM resolution:	15.5
lon Energy:	0.3	Scan Range: 100 to 120)0 Da
Scan time:	0.23s	Inter-scan delay:	0.1s

Acquity UIII PARTANIA LCT

Waters

RESULTS AND DISCUSSIONS

Table 1 lists the different polymer backbones and average molecular weights of the five commercial polyetheramine samples (**1**-**5**) that were analyzed. A polyethylene glycol (PEG) sample was included for comparison.

<u>ID</u>	Polyetheramine	Mw	mg/ mL
<u>1</u>	NH ₂ -(PO/EO/PO)-NH ₂	220	2.5
<u>2</u>	NH2-(PO)-NH2	400	2.4
<u>3</u>	NH ₂ -(PO/EO/PO)-NH ₂	600	1.6
<u>4</u>	NH ₂ -(PO/EO/PO)-NH ₂	900	2.9
<u>5</u>	CH3-(EO/PO)-NH2	1000	1.6
<u>6</u>	PEG	400	1.4

Table 1. Sample ID and concentration.

(All the polymers were dissolved in water. EO is ethylene oxide units. PO is propylene oxide units. PEG is polyethylene glycol. Mw is the reported average molecular weight.) Figure 2 shows ELSD chromatograms of polyetheramines **1-5** and PEG (**6**) from applying a ten-minute linear gradient method. Product peaks are well-resolved and symmetric within a ten-minute window, illustrating the benefits of UPLC with BEH column chemistry for the separation of polyetheramines. Under these elution conditions the retentions times of samples **1-6** differ significantly due to dissimilar relative hydrophobicities. Each product has a peak cluster or "finger-print" that can be used for product identification. ELSD chromatograms are useful for QC, troubleshooting, customer support and R&D. In new product development, this approach is also useful in monitoring the progress of chemical reactions based on polyetheramines.

Applying other gradient methods resolves the polymer envelopes even further. The ELSD chromatograms of the higher MW polyetheramines **3** and **5** when applying more shallow gradient methods, are in Figure 3. The polymer envelopes are further resolved relative to Figure 2 and the chromatogram patterns suggest that both **3** and **5** contain multiple series of polymers.

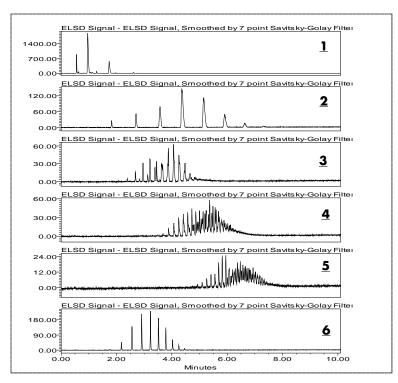


Figure 2. ELSD chromatograms of **<u>1-6</u>** using a linear gradient method (4% to 50% B in ten minutes).



Waters

Figure 4 is an overlay of eight replicate injections of ES+ TIC (electrospray positive total ion current) chromatograms. Visual examination shows the overall reproducibility is excellent. Retention time reproducibility is another indicator of the robustness of UPLC with BEH column chemistry for this class of compounds. The single quad MS detector can provide structural and molecular weight information about these series that the ELSD cannot.

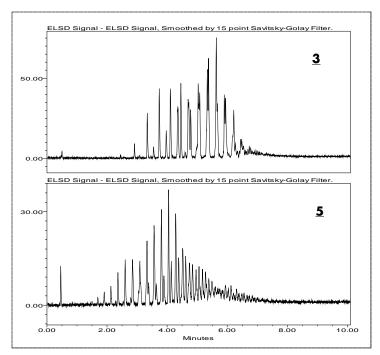
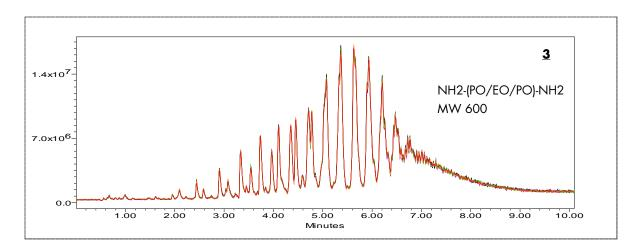


Figure 3. ELSD chromatograms of <u>3</u> and <u>5</u> using other linear gradient methods (4% to 35% B in ten minutes for <u>3</u>, 20% to 40% B in ten minutes for <u>5</u>).



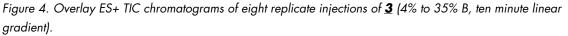




Figure 5 shows the extracted ES positive-ion mass spectra of $\underline{3}$ with peaks at retention times (min): 3.55, 3.74, 3.97, 4.11, 4.35, 4.46 and 4.71. Four series of polymer ions ($\underline{3}$ -a_x, $\underline{3}$ -b_x, $\underline{3}$ -c_x, and $\underline{3}$ -d_x) with 44 Da (ethylene oxide unit) spacing can be recognized. Since $\underline{3}$ is tri-block polyetheramine (PO/EO/PO), the general structures of $\underline{3}$ -a_x, $\underline{3}$ -b_x, $\underline{3}$ -c_x, and $\underline{3}$ -d_x can be illustrated as follows:

ApplicationNOT

 $\mathbf{3}_{a_x} = NH_2CH(CH_3)CH_2-(OCH_2CH_2)_x-$ [OCH_2CH(CH_3)]_2NH_2; where x = 5, m/z = 411; x = 6, m/z = 455; x = 7, m/z = 499; x = 8, m/z = 543

 $\underline{3}$ -b_x = NH₂CH(CH₃)CH₂-(OCH₂CH₂)_x-OCH₂CH(CH₃)NH₂; where x = 8, m/z = 485; x = 9, m/z = 529; x = 10, m/z = 573

 $\underline{3}$ -c_x = HOCH₂CH₂-(OCH₂CH₂)_x-OCH₂CH(CH₃)NH₂; where x = 7, m/z = 428; x = 8, m/z = 472; x = 9, m/z = 516

 $\underline{3}$ -d_x = HOCH(CH₃)CH₂-(OCH₂CH₂)x-OCH₂CH(CH₃)NH₂; where x = 6, m/z = 398; x = 7, m/z = 442; x = 8, m/z = 486

These results demonstrate the utility of a single quadrupole mass spectrometer⁵ combined with UPLC for lower MW polyetheramine characterization. For >2000 MW polyetheramines, an ACQUITY UPLC time-of-flight (ToF) MS system can provide characterization information. These experiments were outside the scope of this application note.

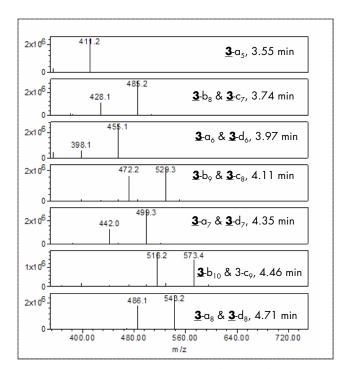


Figure 5. Positive-ion mass spectra of peaks of **3** at retention time (min): 3.55, 3.74, 3.97, 4.11, 4.35, 4.46 and 4.71.

CONCLUSION

The ACQUITY UPLC system with the ELSD and single quadrupole MS detector provides a tool for the rapid differentiation, identification, and characterization of polyetheramines. This is particularly important as these compounds lack a strong UV response. Reliable, reproducible comparisons of polyetheramines products are easily achieved when running fast gradients with ACQUITY UPLC BEH column chemistry and a simple mobile phase. Multiple benefits are derived from combining MS and ELS detection with UPLC separation. The retention time of ELSD chromatogram peaks are useful to "finger-print" polymer components; whereas, the extracted mass spectra provide details about molecular weight for chemical structure elucidation. The resolution, separation speed and reproducibility of UPLC can benefit polyetheramine manufacturers and end-users. Applications include batch-to-batch product quality control and troubleshooting as well as monitoring the progress of new reaction products in product development.

REFERENCES

Application NOT

- 1. Chemical Market Reporter, 5-18 December 2005.
- 2. P. H. Moss, "Nickel-copper-chromia catalyst and preparation thereof," UPS 3,152,998. 1964.
- 3. E. L. Yeakey, et al., "Process for preparing polyoxyalkylene polyamines," UPS 3,654,370. 1972.
- 4. H. P. Klein, et al., "Preparation of polyoxyalkylene glycol amines," UPS 4,888,446. 1989.
- Yu, Kate and Balogh, M.P., A Protocol for Highthroughput Drug Mixture Quantitation: Fast LC-MS or Flow Injection Analysis-MS?, LCGC, Vol. 19 no 1, 60-72, 2001.

WATERS CORPORATION 34 Maple St. Milford, MA 01757 U.S.A. T: 508 478 2000 F: 508 872 1990 www.waters.com



For Complete St Confidence

Acquity UITS PERFORMENCE LCT

Waters, ACQUITY UPLC, ACQUITY Ultra Performance LC, ZQ and Empower are trademarks of Waters Corporation. All other trademarks are the property of their respective owners. ©2006 Waters Corporation Produced in the U.S.A. May 2006 720001751EN SE-PDF

